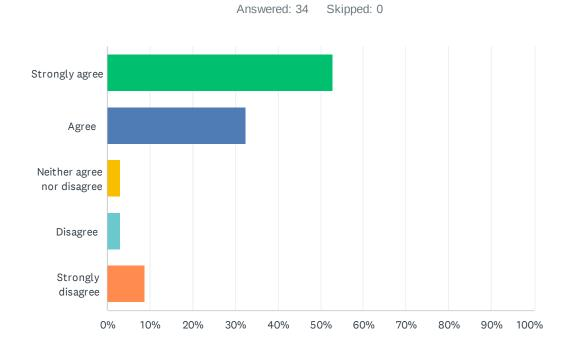


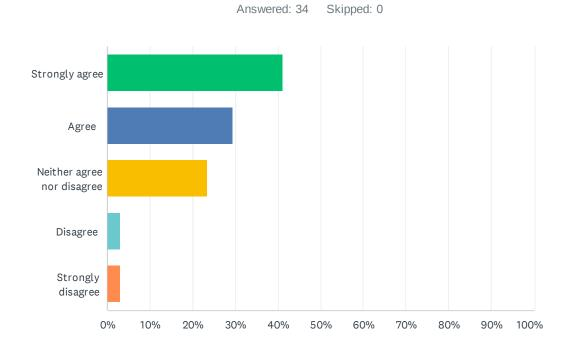
Q1 Replacement of Caretaker's Cabin

| ANSWER CHOICES | RESPONSES | |
|----------------------------|-----------|----|
| Strongly agree | 44.12% | 15 |
| Agree | 29.41% | 10 |
| Neither agree nor disagree | 14.71% | 5 |
| Disagree | 2.94% | 1 |
| Strongly disagree | 8.82% | 3 |
| TOTAL | | 34 |



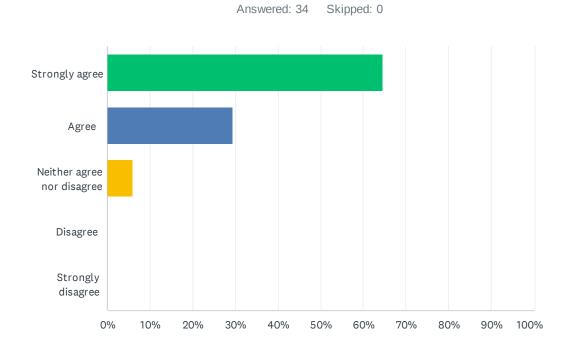
Q2 Rehabilitation of existing roadways

| ANSWER CHOICES | RESPONSES |
|----------------------------|-----------|
| Strongly agree | 52.94% 18 |
| Agree | 32.35% 11 |
| Neither agree nor disagree | 2.94% 1 |
| Disagree | 2.94% 1 |
| Strongly disagree | 8.82% 3 |
| TOTAL | 34 |



Q3 Replacement of trailer dumping station

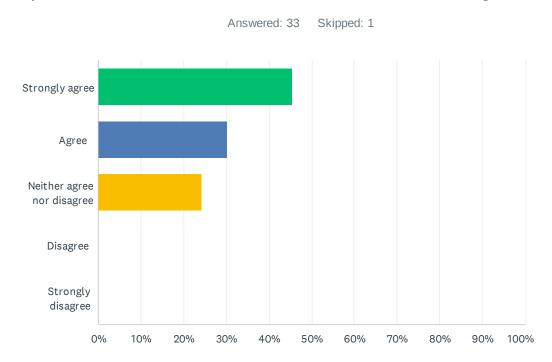
| ANSWER CHOICES | RESPONSES | |
|----------------------------|-----------|----|
| Strongly agree | 41.18% | 14 |
| Agree | 29.41% | 10 |
| Neither agree nor disagree | 23.53% | 8 |
| Disagree | 2.94% | 1 |
| Strongly disagree | 2.94% | 1 |
| TOTAL | | 34 |



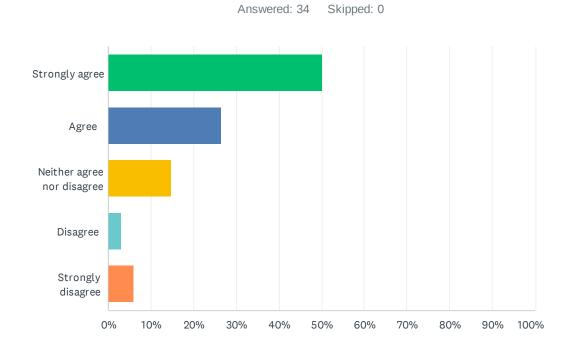
Q4 Rehabilitation of water system

| ANSWER CHOICES | RESPONSES | |
|----------------------------|-----------|----|
| Strongly agree | 64.71% | 22 |
| Agree | 29.41% | 10 |
| Neither agree nor disagree | 5.88% | 2 |
| Disagree | 0.00% | 0 |
| Strongly disagree | 0.00% | 0 |
| TOTAL | | 34 |

Q5 Replacement of overhead electric lines with underground system

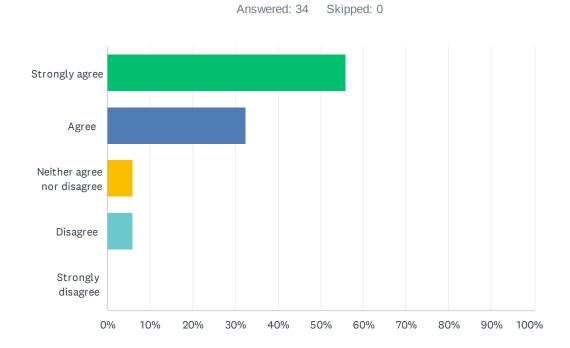


| ANSWER CHOICES | RESPONSES |
|----------------------------|-----------|
| Strongly agree | 45.45% 15 |
| Agree | 30.30% 10 |
| Neither agree nor disagree | 24.24% 8 |
| Disagree | 0.00% 0 |
| Strongly disagree | 0.00% 0 |
| TOTAL | 33 |



Q6 Planting of trees and shrubs

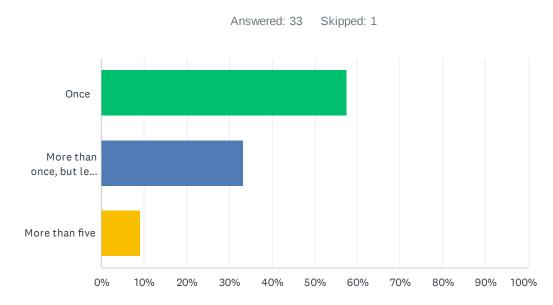
| ANSWER CHOICES | RESPONSES |
|----------------------------|-----------|
| Strongly agree | 50.00% 17 |
| Agree | 26.47% 9 |
| Neither agree nor disagree | 14.71% 5 |
| Disagree | 2.94% 1 |
| Strongly disagree | 5.88% 2 |
| TOTAL | 34 |



Q7 Restoration of existing campsites

| ANSWER CHOICES | RESPONSES | |
|----------------------------|-----------|----|
| Strongly agree | 55.88% | 19 |
| Agree | 32.35% | 11 |
| Neither agree nor disagree | 5.88% | 2 |
| Disagree | 5.88% | 2 |
| Strongly disagree | 0.00% | 0 |
| TOTAL | : | 34 |

Q8 How many times do you visit this facility in a typical year?



| ANSWER CHOICES | RESPONSES | |
|------------------------------------|-----------|----|
| Once | 57.58% | 19 |
| More than once, but less than five | 33.33% | 11 |
| More than five | 9.09% | 3 |
| TOTAL | | 33 |

Sharp Bridge Draft UMP Public Input Survey

Q9 What is your home zip/postal code?

| | Geographic Area | # of |
|----------|------------------------|------------|
| Zip Code | (Approximate) | Responders |
| 12065 | Saratoga County, NY | 1 |
| 12077 | Albany County, NY | 1 |
| 12137 | Schenectady County, NY | 1 |
| 12180 | Rensselaer County, NY | 1 |
| 12203 | Albany County, NY | 1 |
| 12804 | Warren County, NY | 1 |
| 12831 | Saratoga County, NY | 1 |
| 12835 | Saratoga County, NY | 1 |
| 12842 | Hamilton County, NY | 1 |
| 12850 | Saratoga County, NY | 1 |
| 12855 | Essex County, NY | 2 |
| 12856 | Warren County, NY | 1 |
| 12870 | Essex County, NY | 2 |
| 12872 | Essex County, NY | 1 |
| 12901 | Clinton County, NY | 1 |
| 12928 | Essex County, NY | 1 |
| 12942 | Essex County, NY | 1 |
| 12946 | Essex County, NY | 1 |
| 12956 | Essex County, NY | 1 |
| 12983 | Franklin County, NY | 2 |
| 12993 | Essex County, NY | 1 |
| 13044 | Oswego County, NY | 1 |
| 13090 | Onondaga County, NY | 1 |
| 14534 | Monroe County, NY | 1 |
| 14620 | Monroe County, NY | 1 |
| 14624 | Monroe County, NY | 1 |
| 14801 | Steuben County, NY | 1 |
| 14807 | Steuben County, NY | 1 |
| 01247 | Berkshire County, MA | 1 |

Q10 Please provide any additional comments or proposals you would like us to consider.

Answered: 25 Skipped: 9

Please see exhibit 16 in the proposed final unit management plan for a summary of responses to this survey question and the DEC's response.