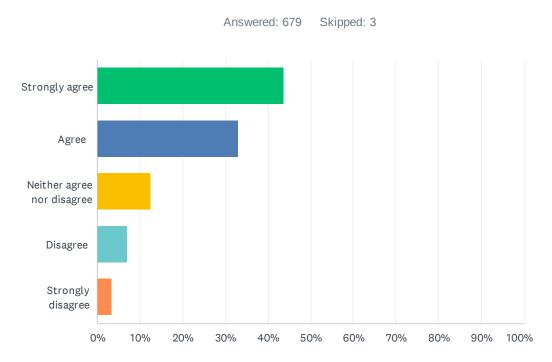


ANSWER CHOICES	RESPONSES
Strongly agree	45.24% 304
Agree	38.39% 258
Neither agree nor disagree	13.24% 89
Disagree	1.93% 13
Strongly disagree	1.19% 8
TOTAL	672

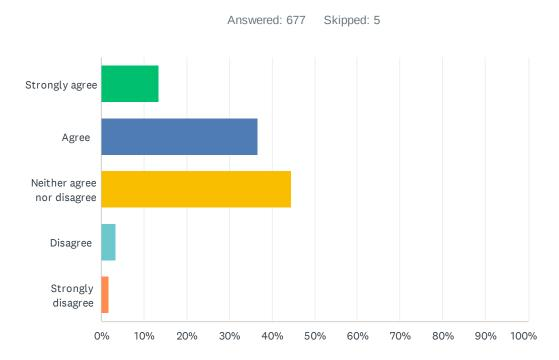
#### 1/20

### Q2 Rehabilitation of campground roads, including a bike lane

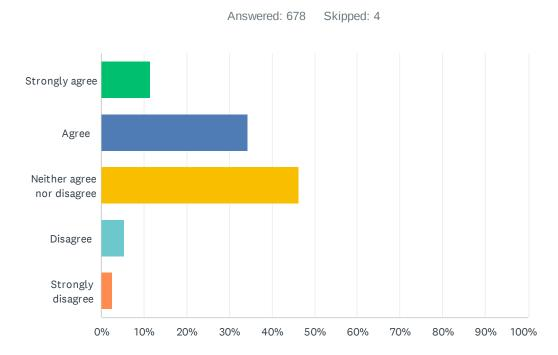


ANSWER CHOICES	RESPONSES
Strongly agree	43.74% 297
Agree	33.14% 225
Neither agree nor disagree	12.67% 86
Disagree	7.07% 48
Strongly disagree	3.39% 23
TOTAL	679

### Q3 Replacement of caretaker's cabin and assistant caretaker's cabin

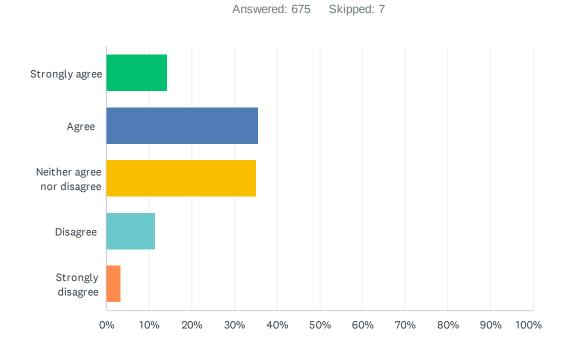


ANSWER CHOICES	RESPONSES
Strongly agree	13.44% 91
Agree	36.78% 249
Neither agree nor disagree	44.61% 302
Disagree	3.40% 23
Strongly disagree	1.77% 12
TOTAL	677



## Q4 Construction of additional staff housing

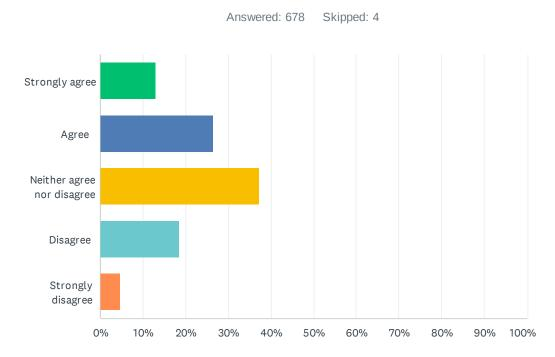
ANSWER CHOICES	RESPONSES
Strongly agree	11.50% 78
Agree	34.37% 233
Neither agree nor disagree	46.17% 313
Disagree	5.31% 36
Strongly disagree	2.65% 18
TOTAL	678



# Q5 Improvements at the boat launch

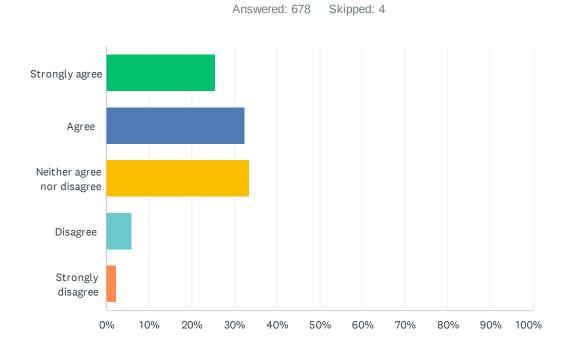
ANSWER CHOICES	RESPONSES	
Strongly agree	14.22%	96
Agree	35.70%	241
Neither agree nor disagree	35.26%	238
Disagree	11.41%	77
Strongly disagree	3.41%	23
TOTAL		675





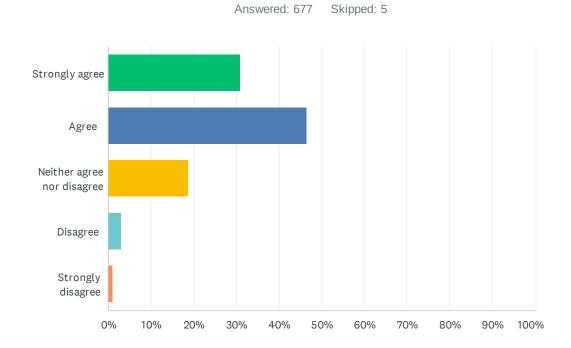
Q6 Construction of additional vehicle parking

ANSWER CHOICES	RESPONSES	
Strongly agree	12.98%	88
Agree	26.40%	179
Neither agree nor disagree	37.32%	253
Disagree	18.58%	126
Strongly disagree	4.72%	32
TOTAL		678



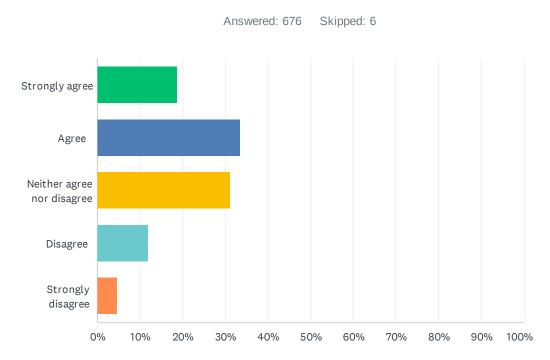
# Q7 Replacement of trailer dumping station

ANSWER CHOICES	RESPONSES	
Strongly agree	25.66%	174
Agree	32.45%	220
Neither agree nor disagree	33.48%	227
Disagree	6.05%	41
Strongly disagree	2.36%	16
TOTAL	(	678



# Q8 Rehabilitation of water system

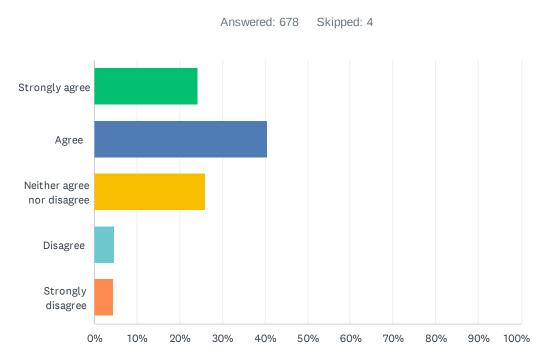
ANSWER CHOICES	RESPONSES	
Strongly agree	30.87%	209
Agree	46.38%	314
Neither agree nor disagree	18.76%	127
Disagree	2.95%	20
Strongly disagree	1.03%	7
TOTAL		677



## Q9 Construction of playground near shower building

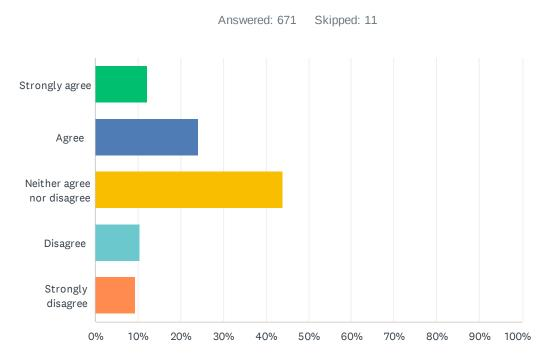
ANSWER CHOICES	RESPONSES	
Strongly agree	18.79%	127
Agree	33.43%	226
Neither agree nor disagree	31.07%	210
Disagree	11.98%	81
Strongly disagree	4.73%	32
TOTAL		676

# Q10 Extension of internet connection from Fish Creek Pond campground to Rollins Pond (for administrative purposes)



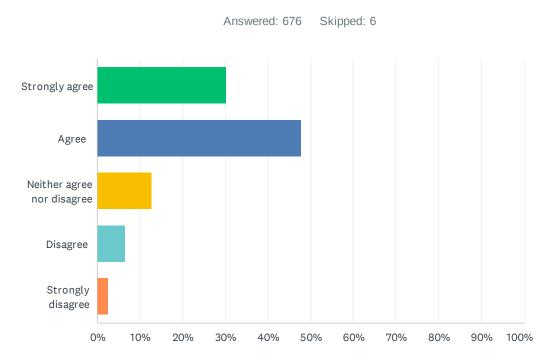
ANSWER CHOICES	RESPONSES	
Strongly agree	24.34%	165
Agree	40.56%	275
Neither agree nor disagree	25.96%	176
Disagree	4.72%	32
Strongly disagree	4.42%	30
TOTAL		678

### Q11 Reclassify area between Fish Creek Pond and Rollins Pond Campgrounds to intensive use area



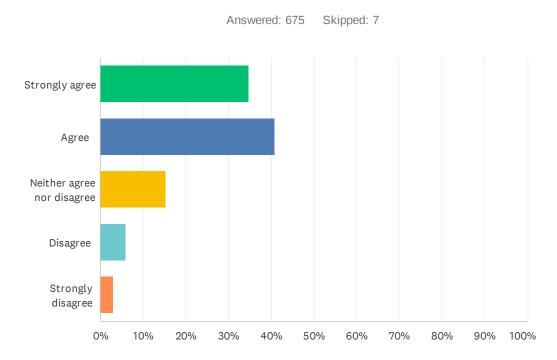
ANSWER CHOICES	RESPONSES
Strongly agree	12.07% 81
Agree	24.14% 162
Neither agree nor disagree	43.96% 295
Disagree	10.43% 70
Strongly disagree	9.39% 63
TOTAL	671

# Q12 Construction of an accessible foot trail between Fish Creek and Rollins Pond Campgrounds



ANSWER CHOICES	RESPONSES
Strongly agree	30.18% 204
Agree	47.78% 323
Neither agree nor disagree	12.87% 87
Disagree	6.51% 44
Strongly disagree	2.66% 18
TOTAL	676

### Q13 Construction of trail bridge to connect to the Adirondack Rail Trail

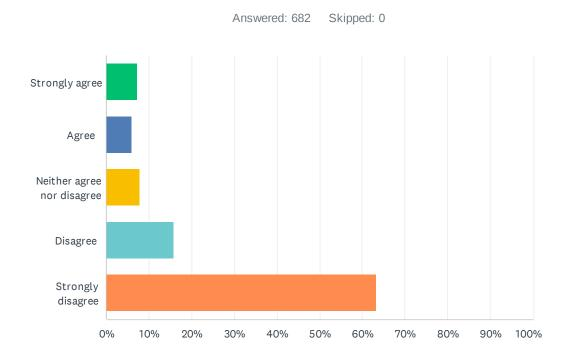


ANSWER CHOICES	RESPONSES
Strongly agree	34.81% 235
Agree	40.89% 276
Neither agree nor disagree	15.26% 103
Disagree	6.07% 41
Strongly disagree	2.96% 20
TOTAL	675

#### Answered: 677 Skipped: 5 Strongly agree Agree Neither agree nor disagree Disagree Strongly disagree 0% 10% 20% 30% 40% 50% 60% 70% 80% 90% 100%

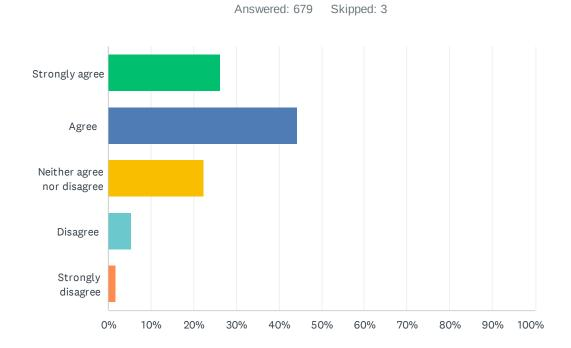
ANSWER CHOICES	RESPONSES
Strongly agree	32.50% 220
Agree	42.25% 286
Neither agree nor disagree	14.92% 101
Disagree	7.68% 52
Strongly disagree	2.66% 18
TOTAL	677

#### Q14 Add utility sinks to exterior of all comfort station buildings



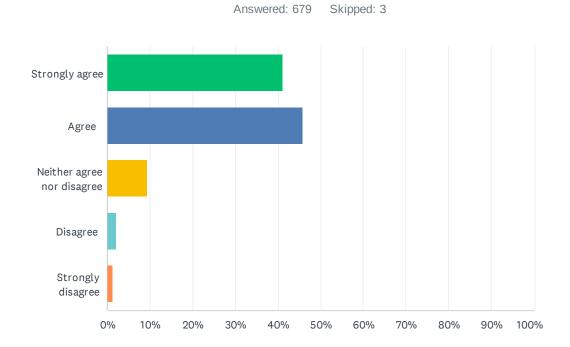
#### Q15 Extended camping stays (more than 14 nights) for campers

ANSWER CHOICES	RESPONSES	
Strongly agree	7.18%	49
Agree	5.87%	40
Neither agree nor disagree	7.92%	54
Disagree	15.69%	107
Strongly disagree	63.34%	432
TOTAL		682



# Q16 Planting of trees and shrubs

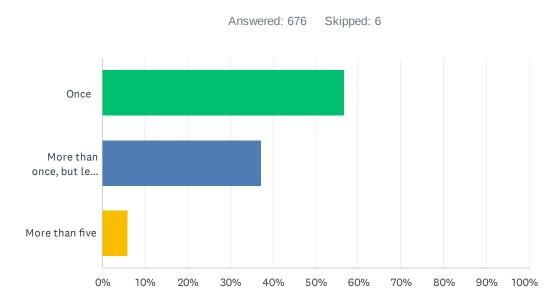
ANSWER CHOICES	RESPONSES	
Strongly agree	26.22%	178
Agree	44.33%	301
Neither agree nor disagree	22.39%	152
Disagree	5.30%	36
Strongly disagree	1.77%	12
TOTAL	6	679



# Q17 Restoration of existing campsites

ANSWER CHOICES	RESPONSES	
Strongly agree	41.24% 280	C
Agree	45.80% 311	1
Neither agree nor disagree	9.43% 64	4
Disagree	2.21% 15	5
Strongly disagree	1.33%	9
TOTAL	679	9

# Q18 How many times do you visit this facility in a typical year?



ANSWER CHOICES	RESPONSES	
Once	56.66%	383
More than once, but less than five	37.28%	252
More than five	6.07%	41
TOTAL		676